# **Company Overview**

August 2018





## **DISCLAIMER**



This document and its contents are confidential and may not be reproduced, redistributed, published or passed on to any other person, directly or indirectly, in whole or in part, for any purpose. If this presentation has been received in error it must be returned immediately to Česká telekomunikační infrastruktura a.s. (the "Company"). This document and any question and answer session that follows the oral presentation do not contain all of the information that is material to an investor. By attending the meeting where this presentation is made, or by receiving and using this presentation and/or accepting a copy of this document, you agree to be bound by the following limitations and conditions and, in particular, will be taken to have represented, warranted and undertaken that you have read and agree to comply with the contents of this disclaimer including, without limitation, the obligation to keep this document and its contents confidential.

This presentation is not directed to, or intended for distribution to or use by, any person or entity that is a citizen or resident of, or located in, any locality, state, country or other jurisdiction where such distribution or use would be contrary to law or regulation or which would require any registration or licensing within such jurisdiction.

THIS PRESENTATION IS NOT FOR DISTRIBUTION, DIRECTLY OR INDIRECTLY, INTO THE UNITED STATES. This presentation and the information contained herein are not an offer of securities for sale in the United States. The Company's securities and any guarantee thereof may not be offered or sold in the United States absent registration or an exemption from registration under the U.S. Securities Act of 1933, as amended (the "Securities Act"). The Company does not intend to register any portion of the offering of its securities, or any guarantee thereof, in the United States or to conduct a public offering of any securities in the United States.

This presentation is not for publication, release or distribution in Australia, Canada or Japan.

This communication is directed solely at (a) persons who have professional experience in matters relating to investments falling within article 19(1) of the Financial Services and Markets Act 2000 (Financial Promotion) Order 2005 (the "Order") or (b) high net worth entities falling within article 49(2)(a) to (d) of the Order, and other persons to whom it may be lawfully communicated, falling within article 49(1) of the Order (all such persons together being referred to as "relevant persons"). Any person who is not a relevant person should not act or rely on this document or any of its contents. Any investment activity to which this communication relates will only be available to and will only be engaged with relevant persons who is not a relevant person should not act or rely on this communication.

This presentation does not constitute or form part of, and should not be construed as, an offer or invitation to sell securities of the Company, or the solicitation of an offer to subscribe for or purchase securities of the Company and nothing contained herein shall form the basis of or be relied on in connection with any contract or commitment whatsoever. Any decision to purchase any securities of the Company should be made solely on the basis of the final terms and conditions of the securities and the information to be contained in the prospectus or equivalent disclosure document produced in connection with the offering of such securities. Prospective investors are required to make their own independent investigations and appraisals of the business and financial condition of the Company and the nature of the securities before taking any investment decision with respect to securities of the Company. The prospectus (or equivalent disclosure document) may contain information different from the information contained herein.

The information in this presentation has not been independently verified.

This presentation contains forward-looking statements, which include all statements other than statements of historical facts, including, without limitation, any statements preceded by, followed by or including the words "targets", "believes", "expects", "aims", "intends", "may", "anticipates", "would", "could" or similar expressions or the negative thereof. Such forward-looking statements involve known and unknown risks, uncertainties and other important factors beyond the Company's control that could cause the Company's actual results, performance or achievements to be materially different from future results, performance or achievements expressed or implied by such forward-looking statements. Such forward-looking statements are based on numerous assumptions regarding the Company's present and future business strategies and the environment in which it will operate in the future. These forward-looking statements speak only as at the date of this presentation. The Company expressly disclaims any obligation or undertaking to disseminate any updates or revisions to any forward-looking statements contained herein to reflect any change in its expectations with regard thereto or any change in events, conditions or circumstances on which any of such statements are based.



## **INTRODUCTION TO CETIN AND SPIN OFF**

- BUSINESS STRATEGY AND COMMITMENT FROM THE SHAREHOLDER
- FINANCIAL PERFORMANCE
- CETIN VS. TELECOM AND INFRASTRUCTURE PLAYERS
- SUMMARY: KEY CREDIT HIGHLIGHTS

# CETIN IS THE LARGEST CZECH WHOLESALE PROVIDER OF MOBILE AND FIXED TELECOMMUNICATIONS SERVICES



#### **CETIN AT GLANCE**

- Domestic market champion with unparalleled fixed, mobile and transit infrastructure networks
- Key partner O2 Czech Republic, the Czech incumbent operator, and T-Mobile Czech Republic
- Unique resilient business model as a telecom infrastructure-only **operator** underpinned by solid commercial agreements
- Stable profitability, robust balance sheet and strong free cash flows with efficient cost base and stable capex
- More than half of EBITDA secured by long-term take-or-pay contracts for mobile, fixed and data centres services
- 100% owned by PPF Group (one of the largest well diversified investment Group in CEE with strong focus on telecom)

#### **COMPANY HISTORY**

### From state telecom to a modern independent operator

1989 1991

2000

2005

2006

2014

2015

- SPT Telecom established from former state telco company, operating fixed networks
- EuroTel, the first Czech mobile operator has been established as a JV between SPT Telecom and Atlantic West
- SPT Telecom becomes ČESKÝ TELECOM
- ČESKÝ TELECOM bought EuroTel out 2004
  - Telefónica acquires a majority stake in ČESKÝ TELECOM from the Czech state
  - Rebranded to Telefónica O2 Czech Republic, EuroTel merged with ČESKÝ TELECOM
  - PPF acquired 65.9% of Telefónica O2 Czech Republic and increases its shareholding to 84.1%
  - A first ever voluntary separation spin off from O2
  - PPF became the sole shareholder

#### **KEY FIGURES**

**Broadband** Fixed

4.1m households (85% of all Czech households)



20m km metallic cables

• 42,000 km fibre optic cables



Mobile

- More than 6,000 sites
- 99.6% population coverage (4G/LTE)
- 98.2% country coverage



Data

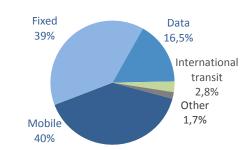
Key Financials 1

Biggest data service provider in Czech Republic



	1H 2018	1H 2017
Revenue	CZK 9,924m	CZK 10,173m
EBITDA	CZK 3,763m	CZK 3,886m
EBITDA margin	38%	38%
Cash conversion rate	46%	53%

#### **GROSS MARGIN BREAKDOWN BY SEGMENTS as of FY 2017**



- International points of presence: in







Growing revenue source, independent of Czech market

# CETIN & O2: STRUCTURALLY SEPARATED BUSINESS MODELS COOPERATING FOR THE BEST POSSIBLE RESULTS



# Separation rationale

## 1 Streamlining the business

- Two different businesses combined in an integrated operator
- Different management approach and objectives
- Different investment policy and horizons

# 2

#### **Rationalisation of regulation**

- Unregulated O2 gets maximum flexibility for its retail business
- Remedies voluntarily delivered by CETIN, no adverse impacts of regulation

# 3

#### Opening the network

- Success of the infrastructure operator lies in utilization of its network
- Non-discriminatory network access, fair conditions to all service providers

### Former integrated operator



# Infrastructure wholesaler

O<sub>2</sub>

# Service provider



Description	<ul> <li>Infrastructure, fixed asset-based wholesale services provider</li> </ul>	Service-oriented and customer-facing provider
Key selling points	<ul> <li>Efficient, reliable and secure wholesale services provider thanks to economies of scale and scope achievable on its network</li> </ul>	Mobile frequency spectrum, content, brand, marketing, product innovation, high-quality customer service
Customers	<ul> <li>National wholesale partners (O2, T-Mobile) and other major domestic and international wholesale partners</li> </ul>	Mass market retail subscribers and a wide business customer portfolio
Revenue profile	<ul> <li>Long-term committed capacity off-take contracts reflecting useful lifetime of the infrastructure technology</li> </ul>	Short to mid-term contracts reflecting short lifetime of retail products and rapid innovation
Investment policy	<ul> <li>Longer payback reflecting longer lifecycle of the underlying network technologies</li> </ul>	Asset light, short payback on products with short lifecycle, recouped over the term of customer contract
Regulation	Strategy aligned with wholesale regulatory requirements	Subject to retail focussed regulation in line with competitors
Relationship with PPF	<ul> <li>CETIN is a core asset for the PPF Group and is treated as a long-term strategic investment.</li> <li>Full access to all support functions of the PPF Group, including public and government relations, HR, legal and procurement</li> </ul>	O2 is financial investment with limited management involvement



- INTRODUCTION TO CETIN AND SPIN OFF
- BUSINESS STRATEGY AND COMMITMENT FROM THE SHAREHOLDER
  - FINANCIAL PERFORMANCE
  - CETIN VS. TELECOM AND INFRASTRUCTURE PLAYERS
  - SUMMARY: KEY CREDIT HIGHLIGHTS

## SOUND STRATEGY TO ACHIEVE FINANCIAL OBJECTIVES



CETIN BUSINESS AND FINANCIAL OBJECTIVES: BUILD UPON ITS EXISTING MARKET POSITION
TO INCREASE ITS REVENUE, ENHANCE ITS PROFITABILITY, INCREASE ITS CASH FLOW AND SERVICE ITS DEBT

#### **BUSINESS STRATEGY OVERVIEW**

- Customer satisfaction results are steering process improvement
- Continuous improvement of service levels
- Operational efficiency projects free up resources for reinvestment in operations

High-quality operations and service levels

Continuous modernisation of infrastructure

- Investment in the existing infrastructure; development and deployment of new technologies, services and products
- Deploying infrastructure to capture the growing demand for data services and speed upgrades in both mobile and fixed market segments

 Performance management tied to service levels and customer satisfaction targets

- Healthy staff turnover, retaining people with critical knowledge and expertise
- Recruitment of new employees with knowledge of innovative technologies and aligned to the company culture

Supportive company culture

Growing revenue base

- Equal business terms and access for all customers
- Focus on the needs of the individual customers
- Diversification of the revenue base by active marketing of new products and business opportunities

# PPF IS A DIVERSIFIED INVESTMENT GROUP WITH LONG TERM COMMITMENT TO THE TELECOM SECTOR



#### **SECTORIAL AND GEOGRAPHIC FOOTPRINT**



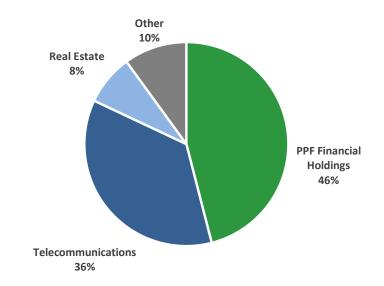
#### **PPF AT A GLANCE**

- One of the largest CEE investment groups with total assets in excess of €38.2bn<sup>2</sup>
- Long term holder of its key assets. Investment horizon is not timelimited for PPF Group and strategic assets are fundamentally developed over an extended period of time
- Well diversified investment portfolio with strategic approach to the sectors where its key assets are held
- Strong financial position: Revenue of €6.79bn², Net profit of €690m²
- Shareholding structure: Petr Kellner: 98.92%;
   Ladislav Bartoníček: 0.54% and J.-P. Duvieusart: 0.54%

#### **BUSINESS SECTION**

	75.			
Sector	Company <sup>1</sup>		Share	Country
Telecom	<b>►CETIN</b>	Cetin	100%	CZ
	O <sub>2</sub>	02	81.06%	CZ, SK
	telenor	Telenor	100%	HU, RS, ME, BG
Consumer Finance	HOME CREDIT	Home Credit	88.62%	CZ, SK, RU, CN, VN, KZ, IN, ID, PH, US
Banking	PPF Banka	PPF Banka	92.96%	CZ
	air/ <sub>bank</sub>	Air Bank	88.62%	CZ
	Clear Bank	ClearBank	38.9%	UK
Insurance	PPF Life Insurance	PPF Life Insurance	100%	RU
Biotechnology	Sotio	Sotio	92%	CZ, RU, CN, US
E-commerce	MALL GROUP	Mall Group	40%	CZ, SK, PL, HU, SI, HR
	<b>⊘</b> Heureka	Heureka	40%	CZ, SK, HU, RO, BG, SI
Real Estate	PPF Real Estate	PPF Real Estate	100%	CZ, RU, UA, DE, NL, UK, RO
Engineering	ŠKODA	Skoda Transportation	100%	CZ, RU, HU, DE, US, FI
Mining	POLYMETAL INTERNATIONAL PLC	Polymetal	12.69%	RU, KZ, AM
Other	O <sub>2</sub> arena	O2 Arena	100%	CZ
	Culture trip	Culture Trip	43%	UK

### Equity as of 31 December 2017





- INTRODUCTION TO CETIN AND SPIN OFF
- BUSINESS STRATEGY AND COMMITMENT FROM THE SHAREHOLDER
- FINANCIAL PERFORMANCE
- CETIN VS. TELECOM AND INFRASTRUCTURE PLAYERS
- SUMMARY: KEY CREDIT HIGHLIGHTS

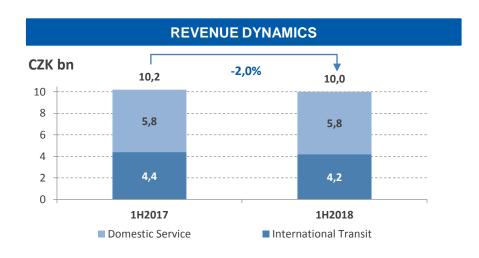
# SUSTAINABLE AND LONG-TERM PARTNERSHIPS



		AGREEMENT	KEY FIGURES
	Mobile	<ul> <li>O2 Czech Republic committed to purchase set level of mobile infrastructure services (incl. mobile access services and carrying voice, messaging and data traffic)</li> <li>Allows O2 to provide mobile services to customers in GSM, UMTS, CDMA and 4G/LTE radio systems and to comply with Czech regulation</li> </ul>	<ul> <li>7-year contract</li> <li>CZK 4.4 billion per year (CZK 30.8 billion in total), on a fully take-or-pay basis</li> </ul>
O2 Czech Republic <sup>1</sup>	FBB	<ul> <li>Access to CETIN's public fixed communication network</li> <li>CETIN provides wholesale services incl. connection at termination points, access to publicly available electronic communications services</li> </ul>	<ul> <li>7-year contract at an agreed fee on a fully take-or-pay basis</li> </ul>
	Data Centres	<ul> <li>Provisioning of housing services at three data centres (over 3000sqm)</li> <li>Data centers are fully occupied</li> </ul>	<ul> <li>7-year contract at an agreed fee on a fully take-or-pay basis</li> </ul>
T-Mobile	Network Sharing	<ul> <li>CETIN is master operator for eastern part of Czech Republic and T-Mobile Czech Republic is master operator for western part (Prague &amp; Brno are excluded)</li> </ul>	<ul> <li>Master operator owns and operates active technology on all sites</li> </ul>
Czech Republic	Mobile and FBB	<ul> <li>Data services for T-Mobile business and corporate clients, dark fibre</li> <li>xDLS services for T-Mobile mass market T-Mobile subscribers</li> <li>fibre connectivity of T-Mobile sites</li> </ul>	<ul> <li>FBB: 7-year contract at an agreed fee on a fully take-or-pay basis</li> </ul>

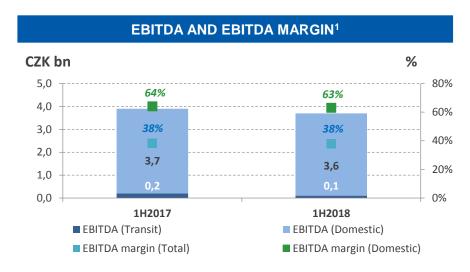
# STABLE INCOME SECURED BY TAKE-OR-PAY AGREEMENTS AND HIGH PROFITABILITY OF DOMESTIC NETWORK SERVICES







- Mobile: revenues secured by long-term contracts structured mostly as take-or-pay
  - Contract with O2 2015-2022: guarantee a flat fee CZK 4.4bn per year,
     CZK 30.8bn in total, 100% take or pay
  - Extended portfolio of new projects with O2, T-Mobile, Vodafone and Nordic Telecom to generate incremental revenue for CETIN
  - BTS rental to other customers generates additional income
- **Fixed lines services:** committed revenues on DSL and other opportunities:
  - Attracting new customers by equal conditions for all operators
  - Connecting new national and regional operators



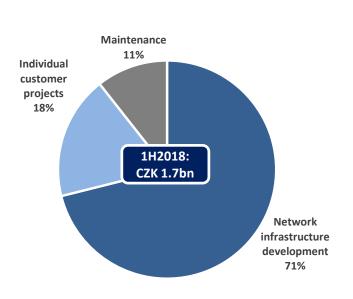
- Strong profitability from committed revenues:
  - 97% of EBITDA and cash flows generated by the domestic services
- Fixed & Mobile:
  - Long term contracts guarantee more than half of Cetin's EBITDA
  - EBITDA margin of 63% excl. international transit is one of the highest in the fixed and mobile operations across international peers<sup>2</sup> with almost two thirds of these earnings are converted into cash flows
- International transit: considerable revenues with a low EBITDA margin and minimal required operating and CAPEX costs



STABLE FREE CASH FLOWS AND EBITDA GROWTH WILL DETERMINE FUTURE CAPEX.
SIGNIFICANT SHARE OF THE DISCRETIONARY CAPEX CAN BE USED TO PROTECT FREE CASH FLOWS FOR DEBT SERVICE

### **CAPEX ALLOCATION (1H2018)**

### CAPEX STRATEGY: PUBLIC COMMITMENT TO INVEST CZK 21BN (2016 - 2022)

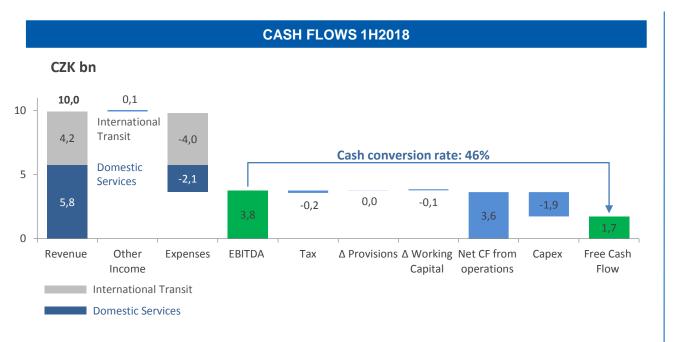


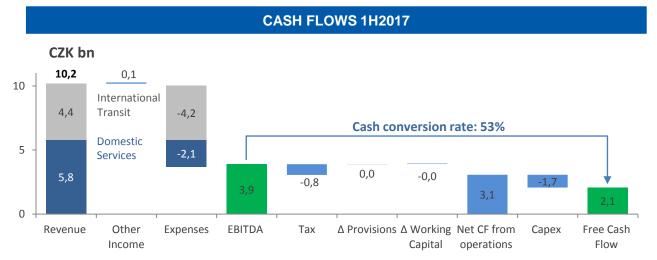
Key investments	Timeline	Expected operational results
Network infrastructure development		
Mobile network development	ongoing	Increasing network capacity by and density by adding new layers and building new sites, readiness for 5G. FWA/WTTx rollout for Nordic Telecom and O2
<b>Fixed network modernisation</b> - extension of fibre optic cables through FTTC/FTTH and installation of remote DSLAMs	ongoing	Next generation access network with high connection speed and quality.
Efficiency projects	ongoing	Freeing up resources for reinvestment
Individual customer projects	ongoing	Generating incremental revenues
Greenfield development, individual last mile access, backhaul transmission		
Maintenance of the existing infrastructure	ongoing	Sustained operations

- Committed Capex 1/3rd of infrastructure development is committed through contracts with O2 and T-Mobile
- Discretionary Capex 45-55% can be postponed to protect cash flows for debt reduction

## STRONG AND STABLE CASH FLOWS







#### **1H2018 COMMENTS**

- Free cash flows have been used for investment in further development of network infrastructure and for dividend payments
- 46% of EBITDA converted to Free Cash Flows
- CAPEX to Domestic Revenue 30%
  - Capex to Total Revenues 17%

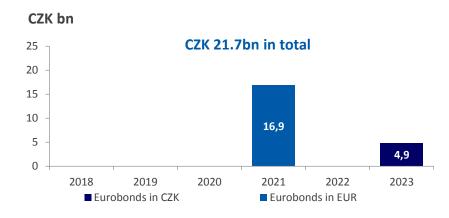
#### **GENERAL COMMENTS**

- Free cash flows are stable ca. CZK 4bn per year
- Around 50% of EBITDA is converted to Free Cash Flows
- CAPEX is spent almost exclusively on domestic network infrastructure and therefore the Revenue to CAPEX ration needs to be applied to revenues from domestic services

### STRONG LIQUIDITY POSITION

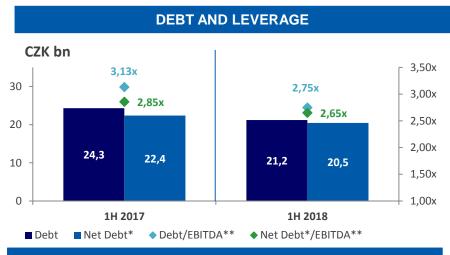


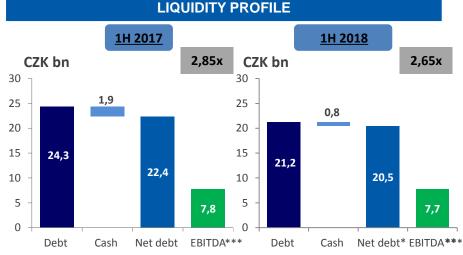




#### **OVERVIEW OF EXISTING DEBT STRUCTURE**

- Outstanding debt: 100% Eurobonds, 77% EURO / 23% CZK
  - 5-year EUR 625m bond (CZK 16.9bn) with annual coupon of 1.423%
  - 7-year CZK 4.866bn bond with annual coupon of 1.25%
- CZK 21.7bn / EUR 815m in total
- Leverage: Net Debt / EBITDA of 2.65x (end of 1H 2018)





Notes: (\*) Net debt = total debt - cash & cash equivalents; (\*\*) EBITDA refers to income before income taxes and other income (expenses) plus depreciation and amortisation, plus impairment of property, plant and equipment and intangible assets including goodwill; (\*\*\*) EBITDA for the previous 12 months period

## **SOLID FINANCIAL POLICY**



- Funds from operations will be used (in order of priority) for:
  - > Strategic investment in infrastructure development (discretionary and non-discretionary CAPEX)
  - ➤ Debt reduction and maintaining Net Debt to EBITDA ratio < 3.5x
  - > Distribution of up to 100% of the net income of the previous financial year (unless Net Debt to EBITDA ratio > 3.5x)
- Discretionary element of CAPEX can be used to temporarily protect free cash flows for debt service or reduction, but not currently intended for profit distribution



- INTRODUCTION TO CETIN AND SPIN OFF
- BUSINESS STRATEGY AND COMMITMENT FROM THE SHAREHOLDER
- FINANCIAL PERFORMANCE
- CETIN VS. TELECOM AND INFRASTRUCTURE PLAYERS

SUMMARY: KEY CREDIT HIGHLIGHTS

# **KEY CREDIT HIGHLIGHTS**



Undisputed Czech Telecom infrastructure leader  High quality fixed and mobile network  Unparalleled fixed broadband network, reaching 85% of Czech housing units Mobile coverage of 99.6% of Czech population (99.6% 2G / 80% 3G / 99.6% 4G/LTE¹)  Long-term contracts and guaranteed income  Long-term contracts  OZ Czech Republic  Phigh quality fixed and mobile network  Unparalleled fixed broadband network, reaching 85% of Czech housing units Mobile coverage of 99.6% of Czech population (99.6% 2G / 80% 3G / 99.6% 4G/LTE¹)  Long term contracts guarantee stable and predictable revenues (more than half of Ceting EBITDA) and strong and dependable free cash flows  Mobile infrastructure: 7 years fully take-or-pay commitments to CZK 4.4bn per years (CZK 30.8bn in total) of revenues contracted from O2  Fixed communication network & data centers: O2 is committed to pay an agreed feduring the 7-year contract on a fully take-or-pay basis.  O2 Czech Republic and T-Mobile: two leading Czech integrated TMT operators with strong market position in broadband and mobile
<ul> <li>Mobile coverage of 99.6% of Czech population (99.6% 2G / 80% 3G / 99.6% 4G/LTE¹)</li> <li>Long-term contracts         <ul> <li>Long term contracts guarantee stable and predictable revenues (more than half of Cetim EBITDA) and strong and dependable free cash flows</li> <li>Mobile infrastructure: 7 years fully take-or-pay commitments to CZK 4.4bn per yeth (CZK 30.8bn in total) of revenues contracted from O2</li> <li>Fixed communication network &amp; data centers: O2 is committed to pay an agreed feduring the 7-year contract on a fully take-or-pay basis.</li> </ul> </li> <li>O2 Czech Republic and T-Mobile: two leading Czech integrated TMT operators with strong the contract of the</li></ul>
Long-term contracts and guaranteed income  EBITDA) and strong and dependable free cash flows  Mobile infrastructure: 7 years fully take-or-pay commitments to CZK 4.4bn per yet (CZK 30.8bn in total) of revenues contracted from O2  Fixed communication network & data centers: O2 is committed to pay an agreed feduring the 7-year contract on a fully take-or-pay basis.  O2 Czech Republic and T-Mobile: two leading Czech integrated TMT operators with strong
risks  Low counterparty risks  market position in broadband and mobile  Network sharing agreement with T-Mobile Czech Republic in successful operation  Sustainability of demand for network access, irrespective of the performance of O2
<ul> <li>Constructive regulatory regulatory authorities aim to progressively reduce ex ante specific regulation (i.e. pricing regulation), so the TMT market is governed by general competition law only No material regulation changes expected from the Czech Regulator (CTO) in the near future Pricing regulation directly affects only ca. 25% of CETIN's gross margin Consumer protection regulation not impacting directly on CETIN's business.</li> </ul>
Solid Investment Grade rating  Baa2 (Negative outlook²) by Moody's / BBB (Stable outlook) by Fitch maintained since 2016 Reflecting 63% gross margin in domestic segment and strong and stable cash flows
Strong shareholder (PPF Group)  CETIN is a member of one of the largest investment groups in CEE (PPF Group) with long-term commitment to the telecommunications sector