Investor presentation

August 2019





DISCLAIMER

CETIN

This document and its contents are confidential and may not be reproduced, redistributed, published or passed on to any other person, directly or indirectly, in whole or in part, for any purpose. If this presentation has been received in error it must be returned immediately to Česká telekomunikační infrastruktura a.s. (the "Company"). This document and any question and answer session that follows the oral presentation do not contain all of the information that is material to an investor. By attending the meeting where this presentation is made, or by receiving and using this presentation and/or accepting a copy of this document, you agree to be bound by the following limitations and conditions and, in particular, will be taken to have represented, warranted and undertaken that you have read and agree to comply with the contents of this disclaimer including, without limitation, the obligation to keep this document and its contents confidential.

This presentation is not directed to, or intended for distribution to or use by, any person or entity that is a citizen or resident of, or located in, any locality, state, country or other jurisdiction where such distribution or use would be contrary to law or regulation or which would require any registration or licensing within such jurisdiction.

THIS PRESENTATION IS NOT FOR DISTRIBUTION, DIRECTLY OR INDIRECTLY, INTO THE UNITED STATES. This presentation and the information contained herein are not an offer of securities for sale in the United States. The Company's securities and any guarantee thereof may not be offered or sold in the United States absent registration or an exemption from registration under the U.S. Securities Act of 1933, as amended (the "Securities Act"). The Company does not intend to register any portion of the offering of its securities, or any guarantee thereof, in the United States or to conduct a public offering of any securities in the United States.

This presentation is not for publication, release or distribution in Australia, Canada or Japan.

This communication is directed solely at (a) persons who have professional experience in matters relating to investments falling within article 19(1) of the Financial Services and Markets Act 2000 (Financial Promotion) Order 2005 (the "**Order**") or (b) high net worth entities falling within article 49(2)(a) to (d) of the Order, and other persons to whom it may be lawfully communicated, falling within article 49(1) of the Order (all such persons together being referred to as "**relevant persons**"). Any person who is not a relevant person should not act or rely on this document or any of its contents. Any investment activity to which this communication relates will only be available to and will only be engaged with relevant persons. Any person who is not a relevant person should not act or rely on this communication.

This presentation does not constitute or form part of, and should not be construed as, an offer or invitation to sell securities of the Company, or the solicitation of an offer to subscribe for or purchase securities of the Company and nothing contained herein shall form the basis of or be relied on in connection with any contract or commitment whatsoever. Any decision to purchase any securities of the Company should be made solely on the basis of the final terms and conditions of the securities and the information to be contained in the prospectus or equivalent disclosure document produced in connection with the offering of such securities. Prospective investors are required to make their own independent investigations and appraisals of the business and financial condition of the Company and the nature of the securities before taking any investment decision with respect to securities of the Company. The prospectus (or equivalent disclosure document) may contain information different from the information contained herein.

The information in this presentation has not been independently verified.

This presentation contains forward-looking statements, which include all statements other than statements of historical facts, including, without limitation, any statements preceded by, followed by or including the words "targets", "believes", "expects", "aims", "intends", "may", "anticipates", "could" or similar expressions or the negative thereof. Such forward-looking statements involve known and unknown risks, uncertainties and other important factors beyond the Company's control that could cause the Company's actual results, performance or achievements to be materially different from future results, performance or achievements expressed or implied by such forward-looking statements. Such forward-looking statements are based on numerous assumptions regarding the Company's present and future business strategies and the environment in which it will operate in the future. These forward-looking statements speak only as at the date of this presentation. The Company expressly disclaims any obligation or undertaking to disseminate any updates or revisions to any forward-looking statements contained herein to reflect any change in its expectations with regard thereto or any change in events, conditions or circumstances on which any of such statements are based.

Contents



- 1. Introduction to CETIN and PPF Group
- 2. 1H2019 operating and financial results
- 3. Debt overview and financial policy
- 4. Summary: key credit highlights

Appendix

1. CETIN vs. telecom and infrastructure players

CETIN Highlights



Largest Czech provider of mobile and fixed telco infrastructure

CETIN AT A GLANCE

- Domestic market champion with unparalleled fixed, mobile and transit infrastructure networks
- Key partners O2 Czech Republic, the Czech incumbent operator, and T-Mobile Czech Republic
- Unique resilient business model as a telecom infrastructure-only operator underpinned by solid commercial agreements
- Stable profitability, robust balance sheet and strong free cash flows with efficient cost base and stable capex
- More than half of EBITDA secured by long-term take-or-pay contracts for mobile, fixed and data centres services
- 100% owned by PPF Group (one of the largest well diversified investment) Group in CEE with strong focus on telecom)

COMPANY HISTORY

From state telecom to a modern independent operator



- SPT Telecom established from former state telco company, operating fixed networks; later becomes ČESKÝ TELECOM
- EuroTel, the first Czech mobile operator has been established
- Telefónica acquires a majority stake in ČESKÝ TELECOM from the Czech state
- Rebranded to Telefónica O2 Czech Republic, EuroTel merged with ČESKÝ TELECOM
- PPF acquired 65.9% of Telefónica O2 Czech Republic and increases its shareholding to 84.1%
 - A first ever voluntary separation spin off from O2
 - PPF became the sole shareholder

KEY FIGURES

- 4.5m households (90% of all Czech households) FBB
 - 20m km metallic cables •
 - 42,000 km fibre optic cables •
 - More than **6,000** sites

Mobile

Data

99.6% population coverage (4G/LTE) •

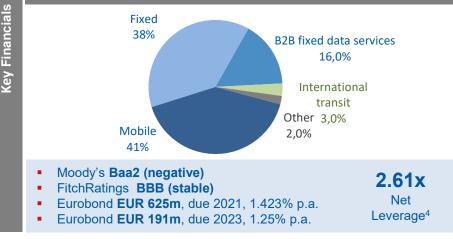


• 98.2% country coverage

Biggest B2B data service provider in Czech Republic

	1H 2019 ¹	1H 2018	у-о-у	
Revenue ²	CZK 8,869m	CZK 9,924m	-11%	
Gross margin	CZK 5,816m	CZK 5,759m	+1%	
EBITDA	CZK 4,219m	CZK 3,763m	+12%	
EBITDA margin	48%	38%	+10 p.p.	
Cash conversion rate ³	40%	46%	-6 p.p.	

GROSS MARGIN BREAKDOWN BY SEGMENTS as of 1H2019




[1] 2019 figures include impact of IFRS 16

[2] 30-40% of total revenue is International voice transit revenue of CZK 3.0bn/4.2bn (1H2019/1H2018) with gross margin around 5%, contributing only CZK 171m/159m of gross margin

Source: Cetin's Interim Consolidated Financial Statements for period ended 30 June 2019

[3] Cash conversion rate = Free Cash Flow / EBITDA [4] Using LTM EBITDA, excluding IFRS 16 impacts

PPF Group is an international investment group founded in 1991 in Czechia





Petr Kellner Founder and majority shareholder

98.93 %



Ladislav Bartoníček CEO of PPF Arena 1

SHAREHOLDERS

0.535 %



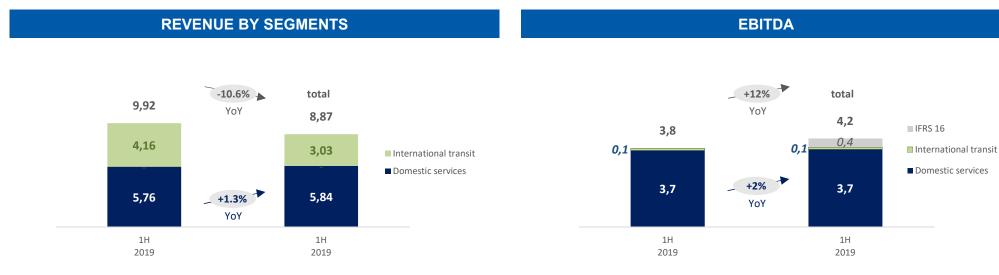
Jean-Pascal Duvieusart

Member of Board of Directors of Home Credit and PPF Real Estate 0.535~%

[1] Assets as of 30 June 2019, equity attributable to owners of the parent as of 30 June 2019, net income attributable to owners of the parent for the period of 12 months up to 30 June 2019, number of employees as of 30 June 2019
[2] Excluding Unallocated segment
Source: PPF Group Financial Statements for 1H2019

1H2019: sustainable growth

Stable earnings, driven by high profitability of domestic network services

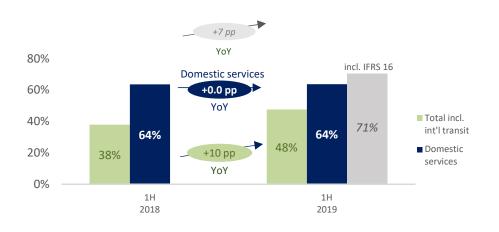


DOMESTIC REVENUES



EBITDA MARGIN

CETIN



Note: (1) EBITDA refers to income before income taxes and other income (expenses) plus depreciation and amortisation, plus impairment of property, plant and equipment and intangible assets incl. goodwill. (2) please refer to slide 21 "Telecom and Infrastructure players"

Revenue and EBITDA sources

CETIN

Domestic network services are the core business

DOMESTIC REVENUES

- Mobile: growing market with new revenue opportunities
 - Two major retail partners, O2 + T-Mobile, with a portfolio of new projects that generate sustainable incremental growth on top of long-term take-orpay contracts
 - Rollout of FWA network for Nordic Telecom
 - BTS rental to other customers generates additional income
- **Fixed lines services: market turnaround achieved** through focus on infrastructure modernisation:
 - FBB customer base growing again through all major operators
 - National market leader in B2B data services modest growth achieved in a stagnating, highly competitive market

INTERNATIONAL TRANSIT REVENUES

- International voice transit: a minor contribution with minimum efforts
 - international voice traffic, that is being gradually replaced by OTT applications such as Skype, WhatsApp, Viber etc.
 - a declining legacy business with considerable revenues and cost of sales, resulting in only a small commission for CETIN
 - minimal required operating resources and costs and negligible CAPEX
 - minimum contribution to EBITDA

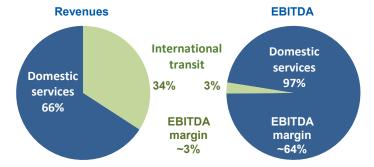
EBITDA

- Strong profitability from committed revenues:
 - 97% of EBITDA and cash flows generated by the fixed and mobile services
- Fixed and Mobile services:
 - Long term contracts guarantee more than half of CETIN's EBITDA
 - **Proven track record of managing down OPEX cost base** through efficiency programme through innovations, technology replacement and insourcing on a national scale

EBITDA MARGIN

EBITDA margin 64% from fixed and mobile services

 (excluding international voice transit and IFRS 16 impact)
 is one of the highest in the fixed and mobile operations across international peers² with almost half of these earnings converted into cash flows



 EBITDA margin around 3% from international voice transit is a typical margin for the service of connecting international voice calls

Take-or-pay contracts: 50% of EBITDA CETIN

AGREEMENT			AGREEMENT	KEY TERMS
	Mobile	•	O2 Czech Republic committed to purchase set level of mobile infrastructure services (incl. mobile access services and carrying voice, messaging and data traffic) Allows O2 to provide mobile services to customers in GSM, UMTS, CDMA and 4G/LTE radio systems and to comply with Czech regulation	7-year contract CZK 4.4 billion per year (CZK 30.8bn in total) Fully take-or-pay
O ₂	FBB	:	Access to CETIN's public fixed communication network CETIN provides wholesale services incl. connection at termination points, access to publicly available electronic communications services	7-year contract fee varies depending on the features of the line Fully take-or-pay
	Data Centres	:	Provisioning of housing services at three data centres (over 6,000 sqm) Data centers are fully occupied	7-year contract a fixed fee Fully take-or-pay
T Mobile	Network Sharing	•	CETIN is master operator for eastern part of Czech Republic and T-Mobile Czech Republic is master operator for western part (Prague & Brno are excluded)	20-year contract Master operator, builds, owns and operates active technology on all sites
	Mobile and FBB	:	Data services for T-Mobile business and corporate clients, dark fibre xDLS services for T-Mobile mass market T-Mobile subscribers fibre connectivity of T-Mobile sites	7-year contract fee varies depending on the features of the line Fully take-or-pay

CAPEX stable year-over-year Major part of CAPEX is channelled into network infrastructure development

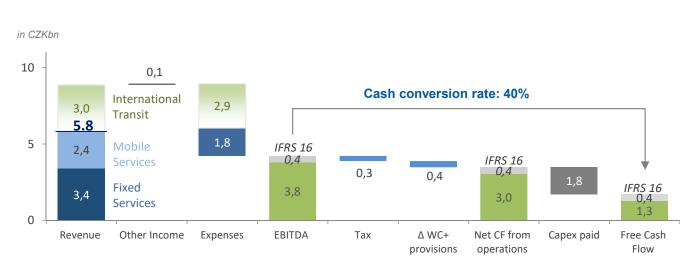
CAPEX ALLOCATION (FY2018) CAPEX STRATEGY: PUBLIC COMMITMENT TO INVEST CZK 27BN (2016 - 2024) **Key investments Expected operational results** Network infrastructure development Maintenance 13% Individual Mobile network development Continuous mobile network extensions and upgrades, adding new layers and building new customer sites in preparation for 5G. projects 11% FWA/WTTx rollout for Nordic Telecom and O2 Fixed network modernisation - extension FTTC and FTTH rollout - next generation access FY 2018: network with high connection speed and quality. of fibre optic cables through FTTC/FTTH CZK 4.1bn Fixed Mobile infrastructure infrastructure Efficiency projects Freeing up resources for reinvestment 49% 27% Individual customer projects Greenfield development, individual last mile Network access, backhaul transmission infrastructure development Maintenance of the existing infrastructure Sustained operations 77%

 Committed Capex – 40% of infrastructure development is committed through contracts with O2 and T-Mobile

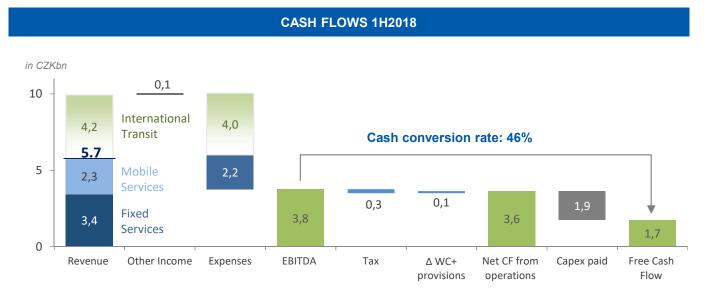
Discretionary CAPEX: ~55% can be postponed to protect cash flows for debt reduction

Strong and stable cash flows

CASH FLOWS 1H2019



Source: Cetin's Interim Consolidated Financial Statements for period ended 30 June 2019



CETIN

1H2019 COMMENTS

- Free cash flows have been used for investment in further development of network infrastructure and for dividend payments
- 40% of EBITDA converted to Free Cash Flows
- CAPEX to Domestic Revenue 25%
 - Capex to Total Revenues 16%

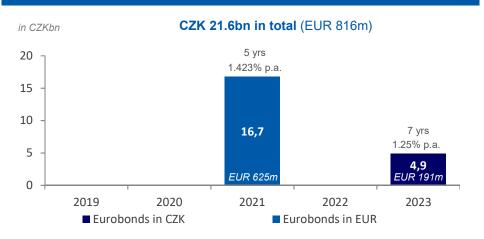
GENERAL COMMENTS

- Free cash flows are stable at around CZK 4bn per year
- Around 50% of EBITDA is converted to Free Cash Flows
- CAPEX is spent almost exclusively on domestic network infrastructure and therefore the Revenue to CAPEX ration needs to be applied to revenues from domestic services

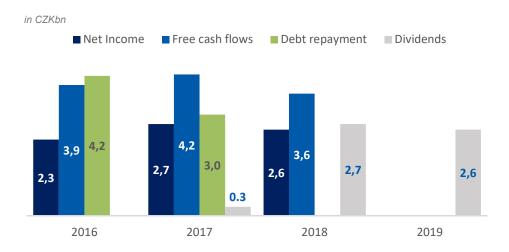
Strong liquidity position



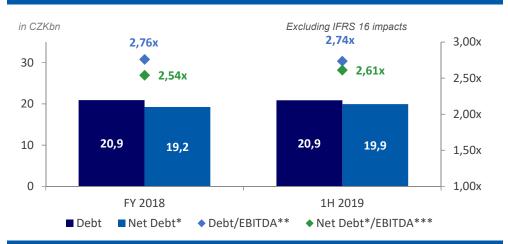
NOMINAL DEBT PROFILE (AS OF 30 JUN 2019)



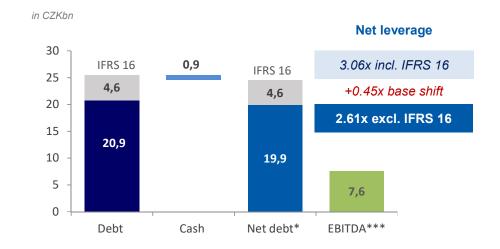
USE OF FREE CASH FLOWS



DEBT AND LEVERAGE DYNAMICS



LIQUIDITY PROFILE 30-JUN-2019



Notes: (*) Net debt = total debt – cash & cash equivalents; (**) EBITDA refers to income before income taxes and other income (expenses) plus depreciation and amortisation, plus impairment of property, plant and equipment and intangible assets including goodwill; (***) EBITDA for the previous 12 months period

Solid financial policy



Funds from operations will be used (in order of priority) for:



Strategic investment in infrastructure development (discretionary and non-discretionary CAPEX)



Debt reduction and maintaining Net Debt to EBITDA ratio < 3.5x



Distribution of up to 100% of the net income of the previous year (unless Net Debt to EBITDA ratio > 3.5x)

Discretionary element of CAPEX can be used to temporarily protect free cash flows for debt service or reduction, but not currently intended for profit distribution

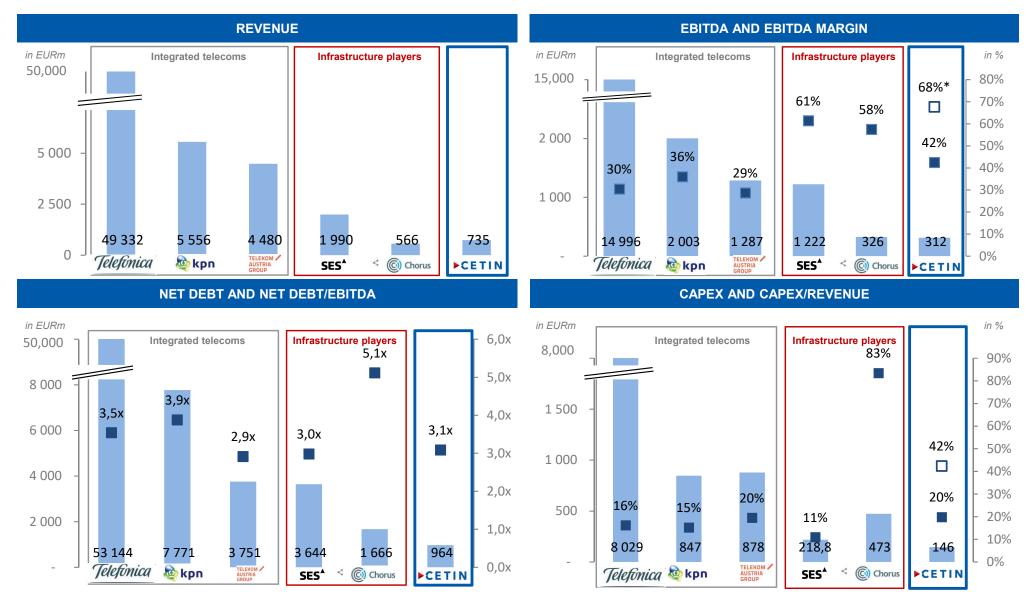
Key CREDIT Highlights



	Undisputed Czech Telecom infrastructure leader	 Largest wholesale provider of mobile and fixed telecommunications services in the Czech Republic >50% of the domestic retail market using some parts of the CETIN's infrastructure
2	High quality fixed and mobile network	 Unparalleled fixed broadband network, reaching 85% of Czech households Mobile coverage of 99.6% of Czech population (99.6% 2G / 80% 3G / 99.6% 4G/LTE¹)
3	Long-term contracts and guaranteed income	 Long term contracts guarantee stable and predictable revenues (more than half of Cetin's EBITDA) and strong and dependable free cash flows Mobile infrastructure: 7 years fully take-or-pay commitments to CZK 4.4bn per year (CZK 30.8bn in total) of revenues contracted from O2 Fixed communication network & data centers: O2 is committed to pay an agreed fee during the 7-year contract on a fully take-or-pay basis.
4	Low counterparty risks	 O2 Czech Republic and T-Mobile: two leading Czech integrated TMT operators with strong market position in broadband and mobile Network sharing agreement with T-Mobile Czech Republic in successful operation Sustainability of demand for network access, irrespective of the performance of O2
5	Constructive regulatory environment	 The EU / Czech regulatory authorities aim to progressively reduce ex ante specific regulation (i.e. pricing regulation), so the TMT market is governed by general competition law only No material regulation changes expected from the Czech Regulator (CTO) in the near future Consumer protection regulation not impacting directly on CETIN's business.
6	Solid Investment Grade rating	 Baa2 (Negative outlook²) by Moody's / BBB (Stable outlook) by Fitch maintained since 2016 Reflecting 70% gross margin in domestic segment (excl. international transit) and strong and stable cash flows
7	Strong shareholder (PPF Group)	 CETIN is a member of one of the largest investment groups in CEE (PPF Group) with long-term commitment to the telecommunications sector

Telecom and infrastructure players

CETIN



Ratings (S&P/Moody's/Fitch): Telefonica (BBB/Baa3/BBB), KPN (BBB-/Baa3/BBB), Telekom Austria (/BBB/Baa2/NR), SES (BBB/Baa2/NR), Chorus (BBB/Baa2/NR), Telekom Austria's rating benefits from one notch uplift from the standalone assessment with both S&P and Moody's, SES an one notch uplift with Moody's Note: *excl. international transit as i) 97% of the EBITDA is generated by the domestic fixed and mobile business and ii) the capex are mostly related to the domestic activity Sources: FY2018 and 1H2019 public figures were used for Cetin. CapitalIQ source for peers.