MOODY'S INVESTORS SERVICE

CREDIT OPINION

20 July 2017

Update

Rate this Research

RATINGS

Domicile	Czech Republic
Long Term Rating	Baa2
Туре	LT Issuer Rating
Outlook	Stable

Please see the ratings section at the end of this report for more information. The ratings and outlook shown reflect information as of the publication date.

Contacts

Carlos Winzer	34-91-768-8238
Senior Vice President	
carlos.winzer@moodys.co	m
Luigi Bucci	44-2077-72-1961
Associate Analyst	
luigi.bucci@moodys.com	
	24 04 760 0220

Ivan Palacios34-91-768-8229Associate ManagingDirectorivan.palacios@moodys.com

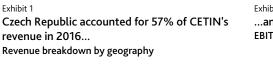
Česká Telekomunikační Infrastruktura a.s.

Update to discussion of key credit factors

Summary rating rationale

Česká Telekomunikační Infrastruktura a.s. (CETIN) Baa2 issuer rating reflects its differentiated business model as a telecom infrastructure operator. As the Czech Republic's only national fixed telecom infrastructure provider, it has a strong market position, with a resilient business model. Strong commercial agreements with O2 Czech Republic (driving around 80% EBITDA through 2022) and T-Mobile Czech Republic (a subsidiary of <u>Deutsche Telekom AG</u>, Baa1 stable) underpin this position. There are no comparable nationwide telecom infrastructure based competitors.

The rating also takes into consideration: (1) CETIN's de-leveraging objective, supported by a conservative financial strategy under which the dividend is subject to operating cash flow strength, capital spending funding and debt repayment as priority objectives; (2) CETIN's modest size but strong market position, with very strong EBITDA margins in its domestic business; (3) the Czech telecom market's strong growth prospects; (4) an expected supportive regulatory environment; (5) stable business risk, as CETIN benefits from operating leverage that contributes to high EBITDA margins in its domestic business (64% margin excluding the international transit business) and stable capital spending overall; (6) strong cash flow generation before dividends; and (7) an adequate liquidity profile over the next 12-24 months.



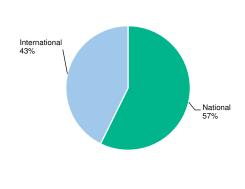
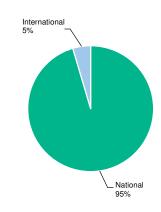


Exhibit 2 ...and 95% of EBITDA EBITDA breakdown by geography



Source: Company data

Source: Company data

Credit strengths

- » Leading position in the Czech telecom market
- » Long-term contracts with the largest Czech operators, providing predictable cash flow
- » Sustained capital spending to enhance the quality of the network
- » High visibility on future performance underpins steady deleveraging

Credit challenges

- » Small scale and weaker margins than peers
- » No precedent for structural separation in Europe
- » High (though discretionary) dividend policy

Rating outlook

The stable outlook reflects our view that CETIN's credit metrics will remain well-positioned for the rating category. We expect CETIN to de-lever, and that its adjusted debt/EBITDA ratio will therefore improve over the next two years, while the company will continue to generate positive free cash flow. This includes a deleveraging path from Moody's-adjusted gross debt to EBITDA of 3.2x (equivalent to reported net debt to EBITDA of 3.1x) as of December 2016, to around 2.9x as of December 2018, trending towards 2.5x thereafter.

The stable outlook also assumes that CETIN will meet or exceed its deleveraging targets, and that it will distribute up to 100% of annual net income through dividends over the projected period only if the deleveraging plan is achieved. We note that PPF Group N.V. (PPF), CETIN's sole shareholder, has committed to adjusting the company's dividend to mitigate any future deviation in operating performance, and hence protect financial ratios within the current rating.

Factors that could lead to an upgrade

Upward pressure on the rating could develop if CETIN delivers on its business plan such that its adjusted debt/EBITDA ratio falls below 2.5x on a sustained basis. This reduction in leverage would be likely to depend on the company maintaining a conservative approach to any further acquisitions such that its deleveraging profile is not compromised.

Factors that could lead to a downgrade

Downward pressure could be exerted on the rating if CETIN's operating performance weakens as a result of pricing pressures or market share losses, reducing cash flow generation; or if the company's debt increases as a result of acquisitions or shareholder distributions, such that adjusted debt/EBITDA remains above 3.5x in 2017. A weakening liquidity profile could also put downward pressure on the rating.

This publication does not announce a credit rating action. For any credit ratings referenced in this publication, please see the ratings tab on the issuer/entity page on www.moodys.com for the most updated credit rating action information and rating history.

Key indicators

Exhibit 3

Ceska telekomunikacni infrastruktura a.s. [1]

	12/31/2016	12/31/2015
Scale & Financial Flexibility Based on Revenue (in \$Bn)	\$0.80	\$0.80
FFO Margin %	37.90%	41.00%
EBIT Margin %	20.20%	14.60%
(FFO+Interest Expense) / Interest Expense	15.2x	20.6x
(EBITDA-CapEx) / Interest Expense	9.0x	14.1x
(RCF-CapEx) / Debt	-1.30%	13.50%
Debt / EBITDA	3.2x	3.7x

[1] All ratios are based on 'Adjusted' financial data and incorporate Moody's Global Standard Adjustments for Non-Financial Corporations. Source: Moody's Financial Metrics[™] Source: Moody's Financial Metrics[™]

Detailed rating considerations

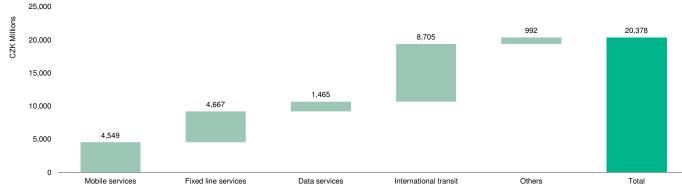
Leading position in the Czech telecom market

CETIN covers more than 50% of the Czech Republic's telecommunication infrastructure market, and there is no comparable nationwide infrastructure-based provider. Its closest competitors, <u>UPC Holding B.V.</u> (UPC, Ba3 stable) and <u>Vodafone Group Plc</u> (Vodafone, Baa1 stable), are smaller, with either lower coverage or a weaker market position. CETIN is also the only Czech operator with a copper network, covering approximately 85% of households. Despite the roll-out of fibre, this network will remain crucial for the last metres of access. In the mobile segment, CETIN's current 2G and 4G/LTE coverage extends to 99.6% and 98.0% of the Czech population respectively.

This strong position is underpinned by (1) the fact that CETIN provides mobile voice and data services to O2 and T-Mobile through the shared network; (2) CETIN's partnership with O2 in all downstream retail markets; (3) the fact that T-Mobile's fixed broadband services mostly represent a resale of CETIN's xDSL and voice; and (4) the delivery of a backbone transport network to numerous alternative network operators and retail service providers, including T-Mobile and Vodafone. CETIN's two key customers (O2 and T-Mobile) are the market leaders in mobile, with an estimated 38% market share each.

CETIN also provides wholesale international voice services to more than 160 customers worldwide and terminates more than half a billion minutes per month, with steady growth in volume and number of partners. This is a low-margin business (5% of 2016 EBITDA) with high revenue (43% of 2016 EBITDA) and high cost of sales, entailing minimum operating/capital spending and elevated cash conversion. Continued high-single-digit growth is expected over the next two years, with negative implications on CETIN's margins.

Exhibit 4 Mobile and fixed-line services represented nearly half of CETIN's 2016 revenue base Revenue breakdown by segment, December 2016



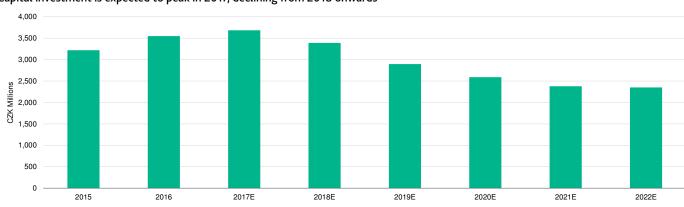
Source: Company data

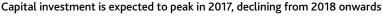
Exhibit 5

Sustained capital spending to enhance network quality

Infrastructure development and specific customer projects drive CETIN's capital investment planning. CETIN aims to gradually upgrade its fixed network using a hybrid technology approach that combines fibre and enhanced copper technologies, which support an efficient investment.

CETIN is implementing a major capital spending plan that will provide a strong base for long-term growth. The plan entails capital investment of approximately CZK17 billion in 2017-22, predominantly driven by infrastructure development. We assume that around 50% of this investment is highly discretionary, and that it will only be executed if a minimum rate of return is achieved. Investments could also be postponed to enhance cash flow for debt reduction.





Source: Moody's Financial Metrics™ & Moody's Estimates

The plan's key project entails upgrading the fixed network to fibre to the cabinet (FTTC). This project, which is expected to provide 41% of CETIN's fixed broadband connections with a speed of 100 mbps by 2020, is critical to the company's long-term position in the broadband market. Delivering premium speeds will enable CETIN to (1) improve its competitive position vis-à-vis wi-fi and cable operators, leveraging their limited speed and coverage; (2) reduce churn; (3) add approximately 200,000 units to its customer base (900,000 currently); and (4) increase its market share. Key to this will be the modernisation of the current copper network through the installation of 9,300 remote digital subscriber line access multiplexer (DSLAMs). FTTC investments are likely to begin to bear fruit in 2017.

CETIN has committed to developing its mobile infrastructure as part of its long-term agreement with O2. One of the key implementations entails 4G and has enabled O2 to achieve the licence requirements (95% coverage by 2018) ahead of the envisaged time frame. The project will be important for CETIN even from a 5G perspective, as it will help the company lay the foundations to implement the new technology.

High visibility on future performance underpins steady deleveraging

We expect CETIN to continue to pursue a deleveraging strategy to comply with conservative financial objectives. This includes a deleveraging path from its current Moody's-adjusted gross debt to EBITDA ratio of 3.2x (equivalent to reported net debt to EBITDA of 3.1x) as of December 2016, to around 2.9x as of December 2018, trending towards 2.5x-2.4x thereafter. Adjusted gross debt to EBITDA stood at 3.7x in 2015 indicating the accelerated deleveraging of the company.

We have factored into the rating high confidence in management's ability to deliver financial objectives on the basis of reliable and predictable revenues, based on existing contracts with O2 and T-Mobile. Operating costs are predictable, implying high certainty in respect of future EBITDA margins.

We take into consideration the high-margin component of domestic revenue, which becomes very diluted as a result of substantial transit traffic with a single-digit margin. As the domestic fixed and mobile business generates 95% of the company's EBITDA, we have given particular weight in our analysis to the domestic business's high margin.

Slow revenue growth and high domestic margins underpin resilient cash flow

Under our assumptions, consolidated revenues will increase by 3%-4% in 2017 and by around 2% thereafter, mainly as a result of higher volumes in the transit traffic and mobile businesses.

Exhibit 6

Growth in international business is expected to drive EBITDA margins lower Revenue and adjusted EBITDA margin evolution



Source: Moody's Financial Metrics™, Moody's Investors Service estimates

For CETIN, 2016 was the true reference year in fixed following the company's spin-off from O2. This was due to two key factors: (1) a new reference offer was introduced in mid-2015 with the same pricing for all market players – in light of the higher prices applied to O2 in H1 2015, 2016 was the first year in which the new price point had a full impact; and (2) O2 introduced flat tariffs for fixed voice in 2016, driving a drop in accesses and revenues.

We note that CETIN's 2016 performance was impacted by (1) fixed customer base affected by O2 repricing and (2) delayed expansion of the international transit business in Asia. Nevertheless, growing demand for network capacity and robust data services performance helped to offset any impact at EBITDA level in 2016.

In 2017 and in future years, investments in the fixed network will accelerate net adds, mainly through IPTV and xDLS, while higher volumes in data services are likely to counterbalance the continued pricing decline. As a general rule, an increase in broadband and IPTV, driven by the network enhancement, will more than compensate for continued losses in voice customers. Moreover, unlike in mobile, traffic is key to revenue growth. Equal conditions for all operators will be key to driving growth in accesses.

The recent conclusion of the 3.7Ghz spectrum auction may also represent a growth opportunity for CETIN. Spectrum band was also granted to two new operators (Nordic Telecom 5G a.s. and PODA a.s.) that will need will need mobile infrastructure, backhaul and network capacity that CETIN will be able to provide.

We assume that PPF will not need extraordinary cash upstreams from CETIN to support other businesses

PPF, a Czech investment group with diverse business activities encompassing banking and financial services, telecommunications, biotechnology, insurance, retail, real estate, and agriculture in Europe, Russia, Asia and the US, is CETIN's sole shareholder. PPF is active in the telecom sector through its stakes in CETIN and O2 Czech Republic.

We factor into the rating a distribution of 100% of previous-year net income by 2018. However, PPF is willing to lower its dividend expectations to offset any operational weakness and preserve an investment-grade rating.

We assume that PPF, as CETIN's 100% owner, will not impose extraordinary cash upstreaming measures other than the ordinary dividend policy described above. We have treated PPF as a shareholder with adequate corporate governance and no extraordinary cash needs to fund other businesses within its conglomerate of different activities.

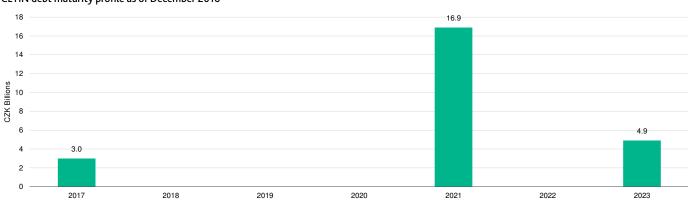
Liquidity

CETIN's liquidity risk profile is adequate. It is supported by (1) the company's strong operating cash flow generation; (2) cash and cash equivalents of CZK378 million as of December 2016; and (3) CZK500 million of undrawn committed credit lines expiring in June 2018.

CETIN's liquidity profile is sufficient to cover its upcoming debt maturities as well as other cash demands. In this regard, we expect free cash flow generation (after capital spending and dividends) in 2017 to be CZK2.6-2.8 billion.

Upcoming debt maturities include the repayment of a one-year, CZK3 billion bond in December 2017; a five-year, €625 million bond in December 2021; and a seven-year, CZK4.9 billion bond in December 2023. We note that CETIN hedges its foreign currency bond exposure: at present 85% of its Euro denominated bonds are hedged.

Exhibit 7



Next bond maturity will occur in December 2017 CETIN debt maturity profile as of December 2016

Source: Company data

According to its liquidity policy, CETIN needs to hold a minimum technical cash reserve of CZK300 million. Additional funds may be used for capital investment, debt reduction and dividend distributions, unless net leverage is above 3.5x.

Corporate profile

Česká Telekomunikační Infrastruktura a.s. (CETIN), headquartered in Prague (Czech Republic), is the Czech Republic's sole national telecommunications infrastructure provider. It was incorporated in June 2015 following its spin-off from O2 Czech Republic.

CETIN operates and manages fixed and mobile infrastructure in the Czech Republic and transit infrastructure abroad, with a presence in Europe, Africa and Asia. In 2016, it generated revenue of CZK20.4 billion and EBITDA of CZK7.8 billion. As of December 2016, domestic fixed and mobile services segments represented 95% of EBITDA. CETIN's main customer is O2 Czech Republic, which accounts for almost 80% of the company's EBITDA.

CETIN's key shareholder, with a 100% stake, is PPF Group N.V.. PPF is a Czech investment group with diverse business activities encompassing banking and financial services, telecommunications, biotechnology, insurance, retail, real estate, and agriculture in Europe, Russia, Asia and the US.

Rating methodology and scorecard factors

The grid-indicated rating of Baa2 for full year 2016 is in line with CETIN's Baa2 rating. We expect CETIN's credit metrics to remain broadly stable over the next 12-18 months. (RCF-Capex)/Debt is expected to recover strongly from 2016 levels affected by the extraordinary dividend distribution related to the upstream loan repayment.

Exhibit 8 Rating fact

Rating factors

Global Communications Infrastructure Industry Grid [1][2]	Current FY 12/31/2016		Moody's 12-18 Month Forward View As of 7/11/2017 [3]	
Factor 1: Scale, Business Model, and Competitive Environment and Business Conditions (30%)	Measure	Score	Measure	Score
a) Scale & Financial Flexibility Based on Revenue (in \$Bn)	\$0.8	В	\$0.8 - \$0.9	В
b) Business Model	A	A	A	А
c) Competitive Environment and Business Conditions	A	A	A	А
Factor 2: Financial Policy (10%)				
a) Financial Policy	Baa	Baa	Baa	Baa
Factor 3: Operating Performance (25%)				
a) FFO Margin %	37.9%	В	35% - 37%	В
b) EBIT Margin %	20.2%	Baa	18% - 20%	Ва
Factor 4: Financial Strength (35%)	-			
c) (FFO+Interest Expense) / Interest Expense	15.2x	Aaa	15.5x - 16.5x	Aaa
d) (EBITDA-CapEx) / Interest Expense	9.0x	Aa	8.5x - 9x	Aa
e) (RCF-CapEx) / Debt	-1.3%	Ca	2% - 4%	В
f) Debt / EBITDA	3.2x	Baa	2.8x - 3x	Baa
Rating:				
a) Indicated Rating from Grid		Baa2		Baa2
b) Actual Rating Assigned				Baa2

[1] All ratios are based on 'Adjusted' financial data and incorporate Moody's Global Standard Adjustments for Non-Financial Corporations. [2] As of 12/31/2016.

[3] This represents Moody's forward view; not the view of the issuer; and unless noted in the text, does not incorporate significant acquisitions and divestitures. Source: Moody's Financial Metrics™, Moody's Investors Service estimates

Ratings

Exhibit 9	
Category	Moody's Rating
CESKA TELEKOMUNIKACNI INFRASTRUKTURA A.S.	
Outlook	Stable
Issuer Rating	Baa2
CETIN FINANCE B.V.	
Outlook	Stable
Bkd Senior Unsecured	Baa2
Source: Moody's Investors Service	

© 2017 Moody's Corporation, Moody's Investors Service, Inc., Moody's Analytics, Inc. and/or their licensors and affiliates (collectively, "MOODY'S"). All rights reserved. CREDIT RATINGS ISSUED BY MOODY'S INVESTORS SERVICE, INC. AND ITS RATINGS AFFILIATES ("MIS") ARE MOODY'S CURRENT OPINIONS OF THE RELATIVE FUTURE CREDIT RISK OF ENTITIES, CREDIT COMMITMENTS, OR DEBT OR DEBT-LIKE SECURITIES, AND MOODY'S PUBLICATIONS MAY INCLUDE MOODY'S CURRENT OPINIONS OF THE RELATIVE FUTURE CREDIT RISK OF ENTITIES, CREDIT COMMITMENTS, OR DEBT OR DEBT-LIKE SECURITIES. MOODY'S DEFINES CREDIT RISK AS THE RISK THAT AN ENTITY MAY NOT MEET ITS CONTRACTUAL, FINANCIAL OBLIGATIONS AS THEY COME DUE AND ANY ESTIMATED FINANCIAL LOSS IN THE EVENT OF DEFAULT. CREDIT RATINGS DO NOT ADDRESS ANY OTHER RISK, INCLUDING BUT NOT LIMITED TO: LIQUIDITY RISK, MARKET VALUE RISK, OR PRICE VOLATILITY. CREDIT RATINGS AND MOODY'S OPINIONS INCLUDED IN MOODY'S PUBLICATIONS ARE NOT STATEMENTS OF CURRENT OR HISTORICAL FACT. MOODY'S PUBLICATIONS MAY ALSO INCLUDE QUANTITATIVE MODEL-BASED ESTIMATES OF CREDIT RISK AND RELATED OPINIONS OR COMMENTARY PUBLISHED BY MOODY'S ANALYTICS, INC. CREDIT RATINGS AND MOODY'S PUBLICATIONS DO NOT CONSTITUTE OR PROVIDE INVESTMENT OR FINANCIAL ADVICE, AND CREDIT RATINGS AND MOODY'S PUBLICATIONS ARE NOT AND DO NOT PROVIDE RECOMMENDATIONS TO PURCHASE, SELL, OR HOLD PARTICULAR SECURITIES. NEITHER CREDIT RATINGS NOR MOODY'S PUBLICATIONS COMMENT ON THE SUITABILITY OF AN INVESTMENT FOR ANY PARTICULAR INVESTOR. MOODY'S ISSUES ITS CREDIT RATINGS AND PUBLISHES MOODY'S PUBLICATIONS WITH THE EXPECTATION AND UNDERSTANDING THAT EACH INVESTOR WILL, WITH DUE CARE, MAKE ITS OWN STUDY AND EVALUATION OF EACH SECURITY THAT IS UNDER CONSIDERATION FOR PURCHASE, HOLDING, OR SALE.

MOODY'S CREDIT RATINGS AND MOODY'S PUBLICATIONS ARE NOT INTENDED FOR USE BY RETAIL INVESTORS AND IT WOULD BE RECKLESS AND INAPPROPRIATE FOR RETAIL INVESTORS TO USE MOODY'S CREDIT RATINGS OR MOODY'S PUBLICATIONS WHEN MAKING AN INVESTMENT DECISION. IF IN DOUBT YOU SHOULD CONTACT YOUR FINANCIAL OR OTHER PROFESSIONAL ADVISER. ALL INFORMATION CONTAINED HEREIN IS PROTECTED BY LAW, INCLUDING BUT NOT LIMITED TO, COPYRIGHT LAW, AND NONE OF SUCH INFORMATION MAY BE COPIED OR OTHERWISE REPRODUCED, REPACKAGED, FURTHER TRANSMITTED, TRANSFERRED, DISSEMINATED, REDISTRIBUTED OR RESOLD, OR STORED FOR SUBSEQUENT USE FOR ANY SUCH PURPOSE, IN WHOLE OR IN PART, IN ANY FORM OR MANNER OR BY ANY MEANS WHATSOEVER, BY ANY PERSON WITHOUT MOODY'S PRIOR WRITTEN CONSENT.

All information contained herein is obtained by MOODY'S from sources believed by it to be accurate and reliable. Because of the possibility of human or mechanical error as well as other factors, however, all information contained herein is provided "AS IS" without warranty of any kind. MOODY'S adopts all necessary measures so that the information it uses in assigning a credit rating is of sufficient quality and from sources MOODY'S considers to be reliable including, when appropriate, independent third-party sources. However, MOODY'S is not an auditor and cannot in every instance independently verify or validate information received in the rating process or in preparing the Moody's publications.

To the extent permitted by law, MOODY'S and its directors, officers, employees, agents, representatives, licensors and suppliers disclaim liability to any person or entity for any indirect, special, consequential, or incidental losses or damages whatsoever arising from or in connection with the information contained herein or the use of or inability to use any such information, even if MOODY'S or any of its directors, officers, employees, agents, representatives, licensors or suppliers is advised in advance of the possibility of such losses or damages, including but not limited to: (a) any loss of present or prospective profits or (b) any loss or damage arising where the relevant financial instrument is not the subject of a particular credit rating assigned by MOODY'S.

To the extent permitted by law, MOODY'S and its directors, officers, employees, agents, representatives, licensors and suppliers disclaim liability for any direct or compensatory losses or damages caused to any person or entity, including but not limited to by any negligence (but excluding fraud, willful misconduct or any other type of liability that, for the avoidance of doubt, by law cannot be excluded) on the part of, or any contingency within or beyond the control of, MOODY'S or any of its directors, officers, employees, agents, representatives, licensors or suppliers, arising from or in connection with the information contained herein or the use of or inability to use any such information.

NO WARRANTY, EXPRESS OR IMPLIED, AS TO THE ACCURACY, TIMELINESS, COMPLETENESS, MERCHANTABILITY OR FITNESS FOR ANY PARTICULAR PURPOSE OF ANY SUCH RATING OR OTHER OPINION OR INFORMATION IS GIVEN OR MADE BY MOODY'S IN ANY FORM OR MANNER WHATSOEVER.

Moody's Investors Service, Inc., a wholly-owned credit rating agency subsidiary of Moody's Corporation ("MCO"), hereby discloses that most issuers of debt securities (including corporate and municipal bonds, debentures, notes and commercial paper) and preferred stock rated by Moody's Investors Service, Inc. have, prior to assignment of any rating, agreed to pay to Moody's Investors Service, Inc. for appraisal and rating services rendered by it fees ranging from \$1,500 to approximately \$2,500,000. MCO and MIS also maintain policies and procedures to address the independence of MIS's ratings and rating processes. Information regarding certain affiliations that may exist between directors of MCO and rated entities, and between entities who hold ratings from MIS and have also publicly reported to the SEC an ownership interest in MCO of more than 5%, is posted annually at <u>www.moodys.com</u> under the heading "Investor Relations — Corporate Governance — Director and Shareholder Affiliation Policy."

Additional terms for Australia only: Any publication into Australia of this document is pursuant to the Australian Financial Services License of MOODY'S affiliate, Moody's Investors Service Pty Limited ABN 61 003 399 657AF5L 336969 and/or Moody's Analytics Australia Pty Ltd ABN 94 105 136 972 AFSL 383569 (as applicable). This document is intended to be provided only to "wholesale clients" within the meaning of section 761G of the Corporations Act 2001. By continuing to access this document from within Australia, you represent to MOODY'S that you are, or are accessing the document as a representative of, a "wholesale client" and that neither you nor the entity you represent will directly or indirectly disseminate this document or its contents to "retail clients" within the meaning of section 761G of the Corporations Act 2001. MOODY'S credit rating is an opinion as to the creditworthiness of a debt obligation of the issuer, not on the equity securities of the issuer or any form of security that is available to retail investors. It would be reckless and inappropriate for retail investors to use MOODY'S credit ratings or publications when making an investment decision. If in doubt you should contact your financial or other professional adviser.

Additional terms for Japan only: Moody's Japan K.K. ("MJKK") is a wholly-owned credit rating agency subsidiary of Moody's Group Japan G.K., which is wholly-owned by Moody's Overseas Holdings Inc., a wholly-owned subsidiary of MCO. Moody's SF Japan K.K. ("MSFJ") is a wholly-owned credit rating agency subsidiary of MJKK. MSFJ is not a Nationally Recognized Statistical Rating Organization ("NRSRO"). Therefore, credit ratings assigned by MSFJ are Non-NRSRO Credit Ratings. Non-NRSRO Credit Ratings are assigned by an entity that is not a NRSRO and, consequently, the rated obligation will not qualify for certain types of treatment under U.S. laws. MJKK and MSFJ are credit rating agencies registered with the Japan Financial Services Agency and their registration numbers are FSA Commissioner (Ratings) No. 2 and 3 respectively.

MJKK or MSFJ (as applicable) hereby disclose that most issuers of debt securities (including corporate and municipal bonds, debentures, notes and commercial paper) and preferred stock rated by MJKK or MSFJ (as applicable) have, prior to assignment of any rating, agreed to pay to MJKK or MSFJ (as applicable) for appraisal and rating services rendered by it fees ranging from JPY200,000 to approximately JPY350,000,000.

MJKK and MSFJ also maintain policies and procedures to address Japanese regulatory requirements.

REPORT NUMBER 1082250

MOODY'S INVESTORS SERVICE